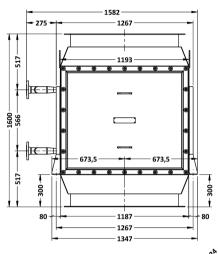
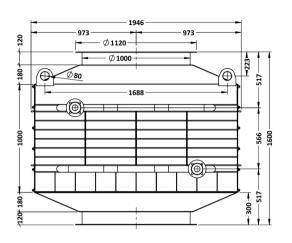
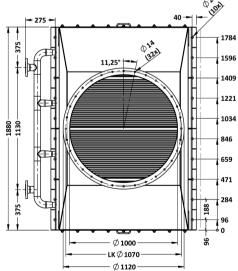
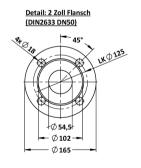
FERCHER GmbH

FERCHER flue gas heatexchanger type **FW-1000-X4** - Datasheet





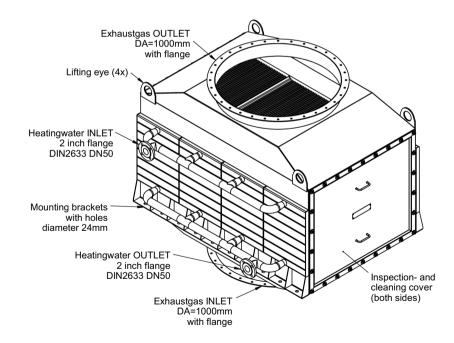




General		Flue gas	
Model-name / Type:	FW-1000-X4	Maximum-Flowrate:	52 000 m³/h
Construction-Type:	Fully welded	Max. allowed temperature:	500 °C
Material:	AISI 316Ti	Max. allowed pressure:	3 000 Pa (30 mBar)
	AISI 316L	Flue gas-Inlet:	flange DN1000
External Dimensions		Flue gas-Outlet:	flange DN1000
Length:	1 582 mm	Heating-Water	
Width:	1 946 mm	Nominal-Flowrate:	10,4 L/s
Height:	1 600 mm	Max. allowed temperature:	110,0 °C
Weights		Max. allowed pressure:	6 bar
Empty weight:	1 742 kg	Heating-Water inlet (DIN2633):	2 inch flange
nternal-Volume:	254 L	Heating-Water outlet (DIN2633):	2 inch flange
Operating-Weight:	1 996 kg		
		!	

Cleaning: Manual cleaning (for instance with brush/pressure-cleaner/steam) is possible without disassembling the heatexchanger, just take off the panels (exhaust-gas flow must be off).

Exhaustgas-Connections: Included: 2 pcs. loose counter-flanges (for exhaustgas-connection) and 2 pcs. exhaustgas-flange-gaskets. Above mentioned weights include the weight for these counter-flanges and gaskets.



FERCHER flue gas heatexchanger type **FW-1000-X4** - Characteristic curves

Following characteristics are valid for the following operation (Exhaustgas from Gas/Oil-Burner), Heatingwater-Temperature-IN: 60 °C, Volume-Flow: 10,4 L/s (=37,4 m³/h) Heatingwater pressuredrop at 10,4 L/s Volume-Flow: 0,5 bar

Exhaust-gas flowrates are real volume flow rates, reference temperature is exhaust-gas IN temperature

For special/individual calculations please contact us at office@fercher.at. We gladly help you with choosing the correct heatexchanger and with calculations.

